Andy Warhol

Pop Art



### Pop Art

Today we are learning about Pop Art.

In this video, we are going to find out about a famous artist called Andy Warhol.



If the link isn't working, copy and paste this URL into your internet browser: https://www.youtube.com/watch?v=QUoqetH1iJo

### Andy Warhol

Andy Warhol was a Pop Artist.

He used a technique called screen printing to create lots of prints that look the same.

He often changed the colours of the pictures.




Photo courtesy of heretics archive (@flickr.com) - granted under creative commons licence - attribution

### Making Patterns




Andy Warhol often used very bright colours in his work.

He used repeated images to make patterns.

Photo courtesy of incase (@flickr.com) - granted under creative commons licence - attribution


#### **Famous Portraits**





Warhol made lots of portraits of iconic people.





Do you know who this is?

Photo courtesy of Boca museum (@flickr.com) - granted under creative commons licence - attribution

# **Using Colour**

What do you notice about the colours in this portrait of Marilyn Monroe?



Photo courtesy of lightsgoingon (@flickr.com) - granted under creative commons licence - attribution

### Repeating Images

Andy Warhol used repeated images of famous people in different colours to create some of his most famous portraits.







Photo courtesy of angguncili (@flickr.com) - granted under creative commons licence - attribution

## Andy Warhol Today

If Andy Warhol was alive today...

Who do you think would be a good famous person for him to make a portrait of?

Why?

Choose one person from your group to share your answers with the class.



