


Starter activity

Can you label this bird?



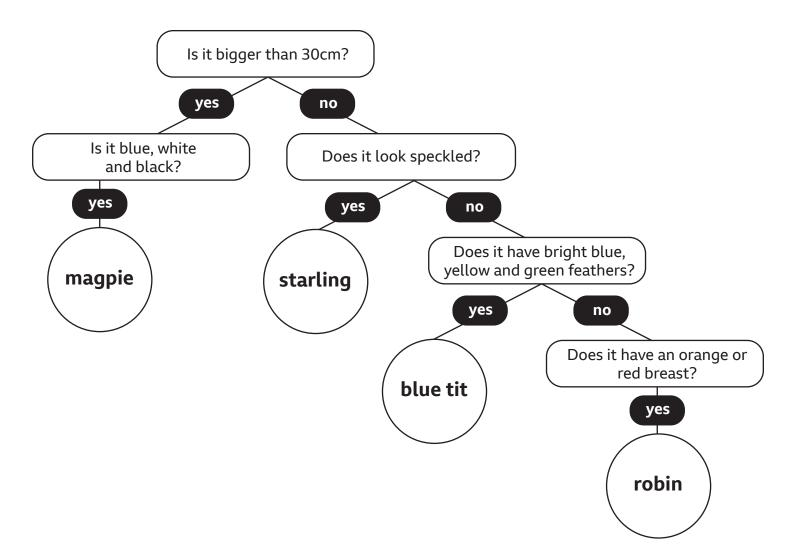
Classification keys

A key is a set of questions about the characteristics of living things.

You can use a key to identify a living thing or decide which group it belongs to by answering the questions.

Can you use the key on the next page to try and identify four commonly seen garden birds?

Use the fact files on the page and the videos from the Live Lesson to help you.





Size: 45cm Habitats: Woods, parks, gardens, farms, moors and towns.

This bird is a:



Size: 11.5cm Habitats: Woods, parks, gardens, towns and cities.

This bird is a:



Size: 21.5cm **Habitats:** Woods, grassland, farms and towns.

This bird is a:

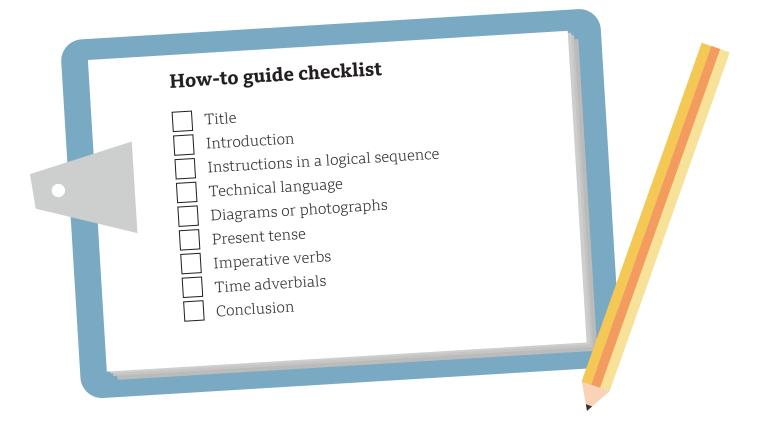


Size: 14cm **Habitats:** Woods, gardens, parks and farms.

This bird is a:

How-to guides

Can you identify the features of a how-to guide in the text below? Circle or highlight the features and tick them off in the checklist when you see them.



How do I identify a bird?

There are more than 400 different species of birds living in the UK. You can spot them almost anywhere, but how do you tell which bird is which?

Things you'll need:

- your eyes and ears
- a notebook or sheet of paper
- a pair of binoculars (optional)

First, note down where you saw the bird, because certain birds favour a particular type of habitat. For example, the woods, a garden or a park.

Next, take note of the size and shape of the bird. Pay special attention to the shape of the bird's beak, tail or claws.

Finally, note down the colour of the bird. Be aware that birds can look different depending on their sex, time of year and their age.

Now that you have all your information, you can start to identify your bird using one of the widely available bird identification tools online.



Data handling - Bar charts

Can you answer the questions using the bar chart below?

How many starlings were spotted?



Two types of birds were spotted the same number of times. Which were they?

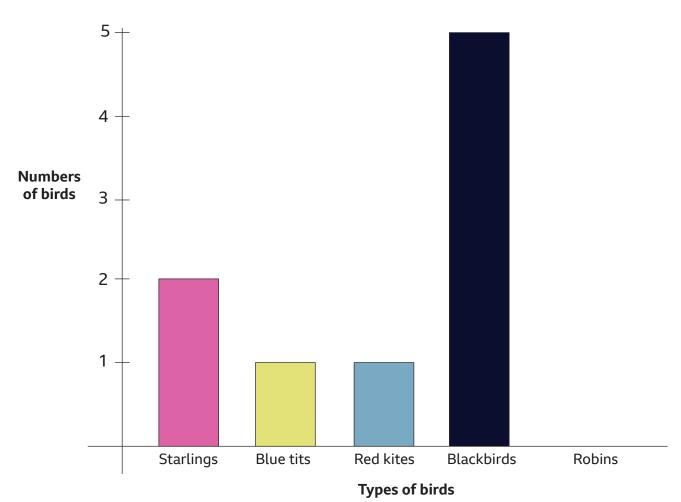


How many robins were spotted? Can you draw the number in the bar chart?

Clue 1: There were fewer robins spotted than blackbirds.

- **Clue 2:** The number of robins spotted is more than the sum of blue tits and red kites.
- **Clue 3:** The number of robins spotted is equal to two of the other groups of birds added together.

Birds that were spotted



Glossary

habitat - the place where a living thing lives
identify - to recognise a particular person or thing
bar chart - a chart or graph that presents data or information using bars of different lengths
axis - a reference line that is used on graphs and grids